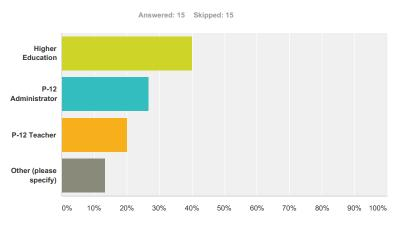
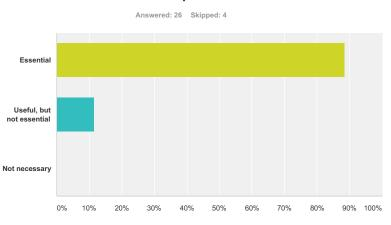
## Q1 What best describes your connection to teacher education?



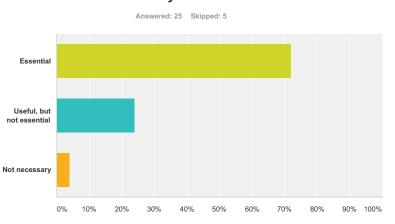
Answer Choices	Responses	
Higher Education	40.00%	6
P-12 Administrator	26.67%	4
P-12 Teacher	20.00%	3
Other (please specify)	13.33%	2
Total		15

## Q2 Understand student learning and development



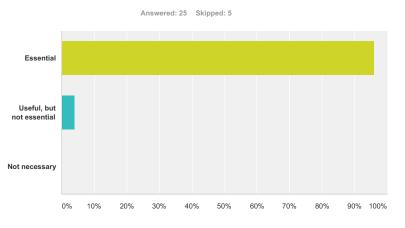
Answer Choices	Responses	
Essential	88.46%	23
Useful, but not essential	11.54%	3
Not necessary	0.00%	0
Total	2	26

## Q3 Respect the diversity of the students they teach



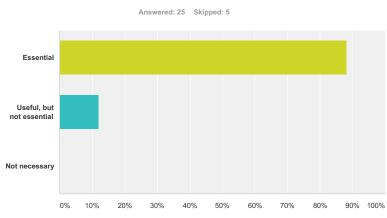
Answer Choices	Responses	
Essential	72.00%	18
Useful, but not essential	24.00%	6
Not necessary	4.00%	1
Total		25

## Q4 Differentiate instruction to support the learning needs of all students



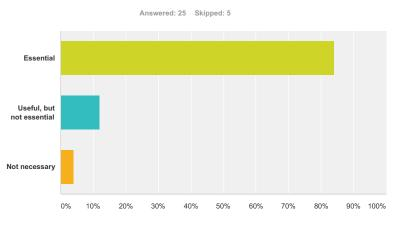
Answer Choices	Responses
Essential	<b>96.00%</b> 24
Useful, but not essential	<b>4.00%</b> 1
Not necessary	0.00% 0
Total	25

# Q5 Treat students fairly and establish an environment that is respectful, supportive, and caring



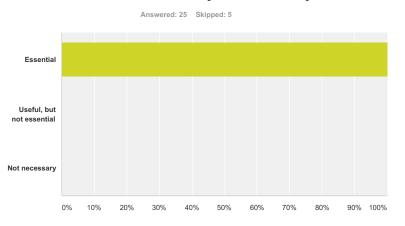
Answer Choices	Responses	
Essential	88.00%	22
Useful, but not essential	12.00%	3
Not necessary	0.00%	0
Total		25

### Q6 Maintain an environment that is conducive to learning for all students



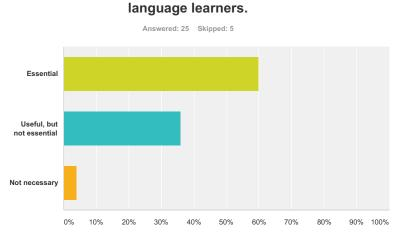
Answer Choices	Responses	
Essential	84.00% 2	21
Useful, but not essential	12.00%	3
Not necessary	4.00%	1
Total	2	25

#### Q7 Communicate clearly and effectively.



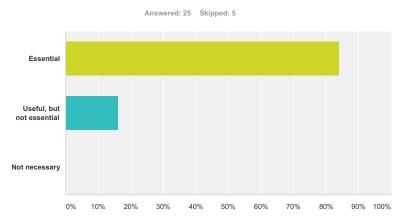
Answer Choices	Responses	
Essential	100.00%	25
Useful, but not essential	0.00%	0
Not necessary	0.00%	0
Total		25

#### Q8 Apply modifications and accommodations based on legal requirements for supporting English

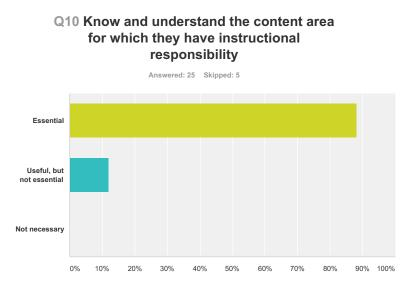


Answer Choices	Responses	
Essential	60.00%	15
Useful, but not essential	36.00%	9
Not necessary	4.00%	1
Total		25

#### Q9 Apply modifications and accommodations based on Individualized Education Programs (IEPs)

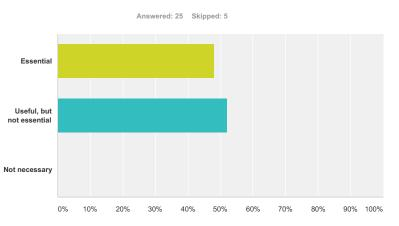


Answer Choices	Responses	
Essential	84.00%	21
Useful, but not essential	16.00%	4
Not necessary	0.00%	0
Total		25

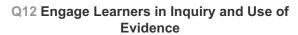


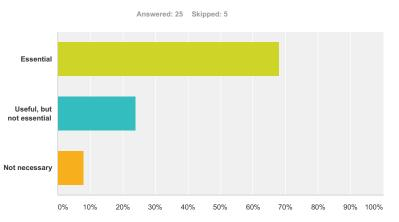
Answer Choices	Responses	
Essential	88.00%	22
Useful, but not essential	12.00%	3
Not necessary	0.00%	0
Total		25

#### Q11 Use Multiple Representations to Present Content



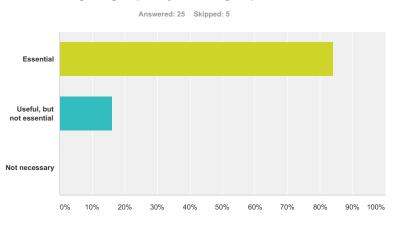
Answer Choices	Responses	
Essential	48.00%	12
Useful, but not essential	52.00%	13
Not necessary	0.00%	0
Total		25





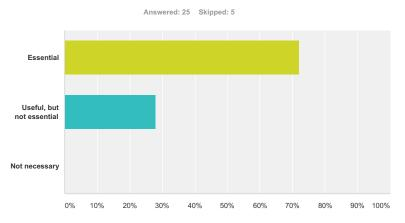
Answer Choices	Responses	
Essential	68.00%	17
Useful, but not essential	24.00%	6
Not necessary	8.00%	2
Total		25

## Q13 Use knowledge of content area(s) to design high-quality learning experiences.



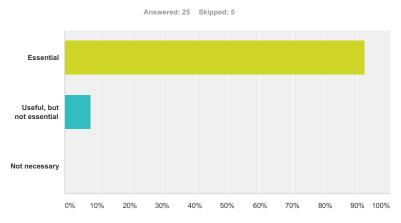
Answer Choices	Responses	
Essential	84.00%	21
Useful, but not essential	16.00%	4
Not necessary	0.00%	0
Total		25

#### Q14 Use instructional strategies to help students connect their prior knowledge and experiences to new concepts



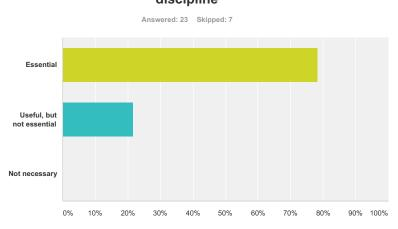
Answer Choices	Responses	
Essential	72.00%	18
Useful, but not essential	28.00%	7
Not necessary	0.00%	0
Total		25

#### Q15 Demonstrate a commitment to work with every student to ensure mastery of the content and skills taught.

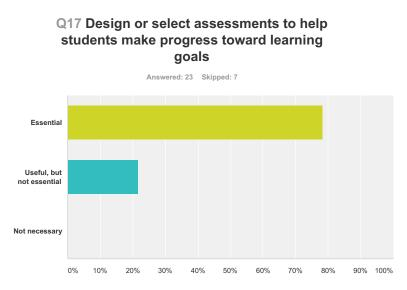


Answer Choices	Responses	
Essential	92.00%	23
Useful, but not essential	8.00%	2
Not necessary	0.00%	0
Total		25

#### Q16 Understand and use content-specific instructional strategies to effectively teach the central concepts and skills of the discipline

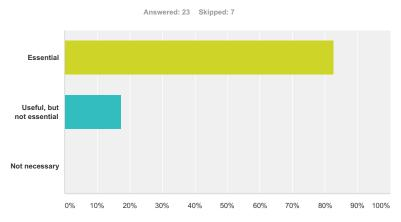


Answer Choices	Responses
Essential	<b>78.26%</b> 18
Useful, but not essential	<b>21.74%</b> 55
Not necessary	0.00%
Total	23



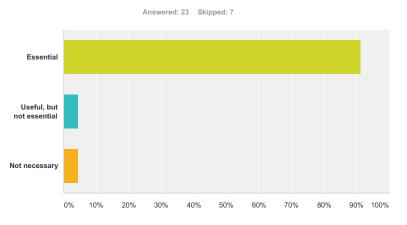
Answer Choices	Responses	
Essential	78.26%	18
Useful, but not essential	21.74%	5
Not necessary	0.00%	0
Total		23

#### Q18 Analyze assessment data to understand patterns and gaps in learning for each student and for groups of students

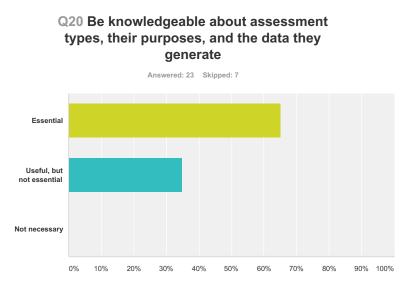


Answer Choices	Responses	
Essential	82.61%	19
Useful, but not essential	17.39%	4
Not necessary	0.00%	0
Total		23

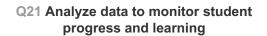
### Q19 Differentiate instruction based on student assessment data

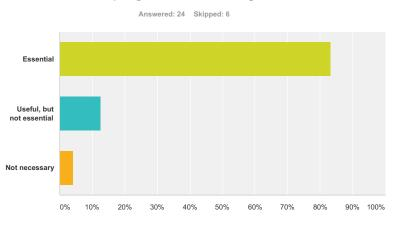


Answer Choices	Responses
Essential	<b>91.30%</b> 21
Useful, but not essential	<b>4.35%</b> 1
Not necessary	<b>4.35%</b> 1
Total	23



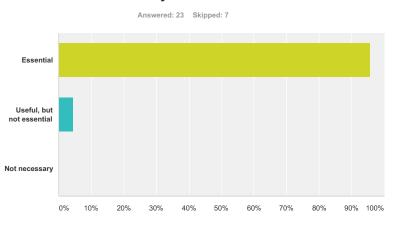
Answer Choices	Responses	
Essential	65.22%	15
Useful, but not essential	34.78%	8
Not necessary	0.00%	0
Total		23





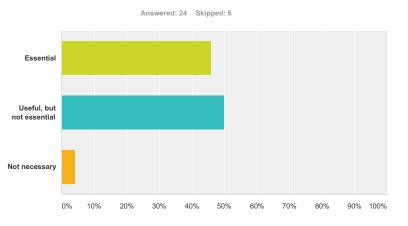
Answer Choices	Responses	
Essential	83.33%	20
Useful, but not essential	12.50%	3
Not necessary	4.17%	1
Total		24

## Q22 Use data to plan, differentiate, and modify instruction



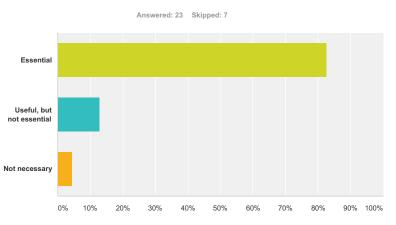
Answer Choices	Responses
Essential	<b>95.65%</b> 22
Useful, but not essential	<b>4.35%</b> 1
Not necessary	0.00% 0
Total	23

## Q23 Align their instructional goals and activities with school and district priorities



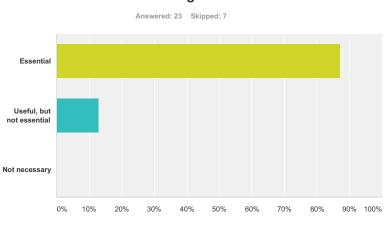
Answer Choices	Responses
Essential	<b>45.83%</b> 11
Useful, but not essential	<b>50.00%</b> 12
Not necessary	<b>4.17%</b> 1
Total	24

#### Q24 Align Lessons with State and National Content Standards

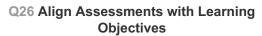


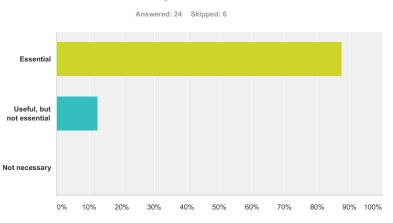
Answer Choices	Responses	
Essential	82.61%	19
Useful, but not essential	13.04%	3
Not necessary	4.35%	1
Total	2	23

## Q25 Use a Variety of Instructional Strategies



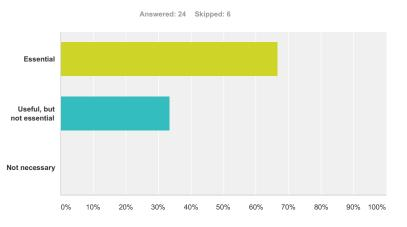
Answer Choices	Responses
Essential	<b>86.96%</b> 20
Useful, but not essential	<b>13.04%</b> 3
Not necessary	0.00% 0
Total	23





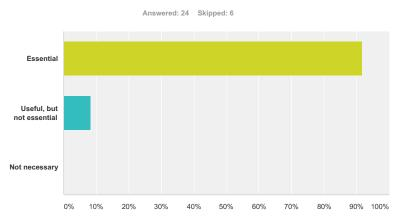
Answer Choices	Responses	
Essential	87.50%	21
Useful, but not essential	12.50%	3
Not necessary	0.00%	0
Total	2	24

## Q27 Collaborate effectively with other teachers, administrators, and district staff



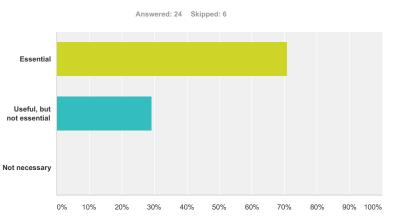
Answer Choices	Responses
Essential	<b>66.67%</b> 16
Useful, but not essential	<b>33.33%</b> 8
Not necessary	0.00% 0
Total	24

#### Q28 Understand, uphold, and follow professional ethics, policies, and legal codes of professional conduct.



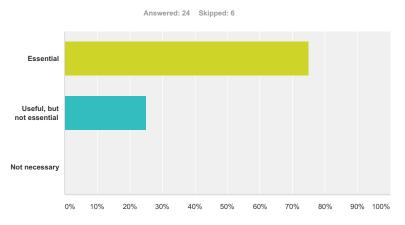
Answer Choices	Responses	
Essential	91.67%	22
Useful, but not essential	8.33%	2
Not necessary	0.00%	0
Total		24



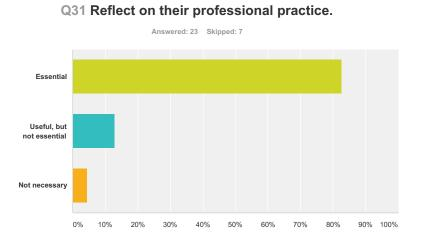


Answer Choices	Responses	
Essential	70.83%	17
Useful, but not essential	29.17%	7
Not necessary	0.00%	0
Total		24

#### Q30 Establish and communicate explicit expectations with colleagues and families to promote individual student growth



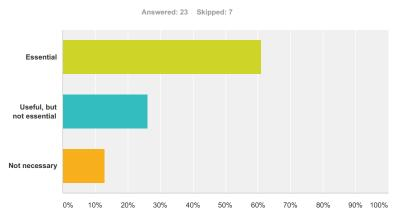
Answer Choices	Responses	
Essential	75.00%	18
Useful, but not essential	25.00%	6
Not necessary	0.00%	0
Total		24



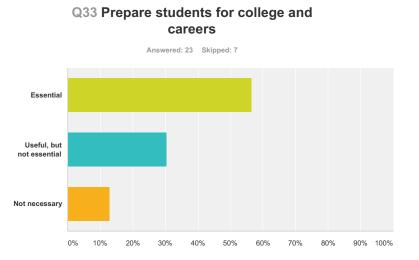
Answer Choices	Responses	
Essential	82.61%	19
Useful, but not essential	13.04%	3
Not necessary	4.35%	1
Total		23

#### 31 / 51

## Q32 Graduates from this institution have a positive impact on student learning.

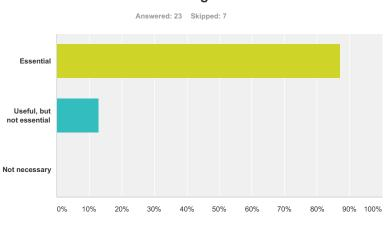


Answer Choices	Responses
Essential	<b>60.87%</b> 14
Useful, but not essential	<b>26.09%</b> 6
Not necessary	<b>13.04%</b> 3
Total	23

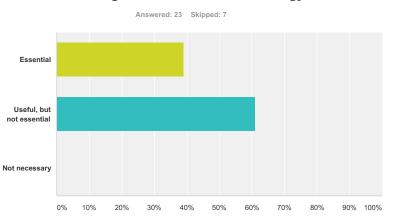


Answer Choices	Responses	
Essential	<b>56.52%</b> 1	13
Useful, but not essential	30.43%	7
Not necessary	13.04%	3
Total	2	23

## Q34 Apply content and pedagogical knowledge

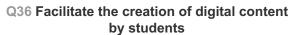


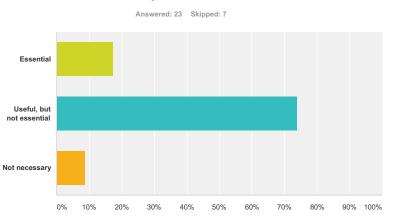
Answer Choices	Responses	
Essential	86.96% 2	20
Useful, but not essential	13.04%	3
Not necessary	0.00%	0
Total	2	23



Answer Choices	Responses
Essential	<b>39.13%</b> 9
Useful, but not essential	<b>60.87%</b> 14
Not necessary	<b>0.00%</b> 0
Total	23

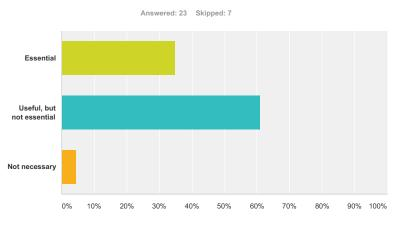
#### Q35 Integrate Educational Technology





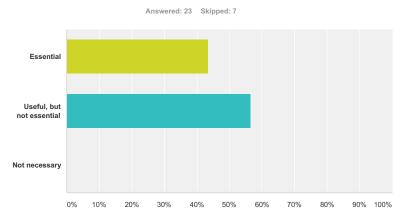
Answer Choices	Responses
Essential	<b>17.39%</b> 4
Useful, but not essential	<b>73.91%</b> 17
Not necessary	<b>8.70%</b> 2
Total	23

# Q37 Integrate digital content into her or his teaching which is pedagogically effective



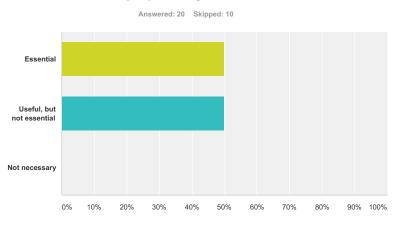
Answer Choices	Responses	
Essential	34.78%	8
Useful, but not essential	60.87%	14
Not necessary	4.35%	1
Total		23

# Q38 Use technology tools to organize the classroom, to assess student learning and his or her teaching, and to communicate



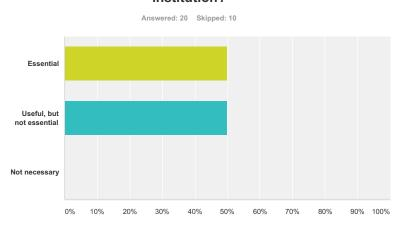
Answer Choices	Responses	
Essential	43.48%	10
Useful, but not essential	56.52%	13
Not necessary	0.00%	0
Total		23

# Q39 What do you see as the strengths of teachers prepared by the institution?



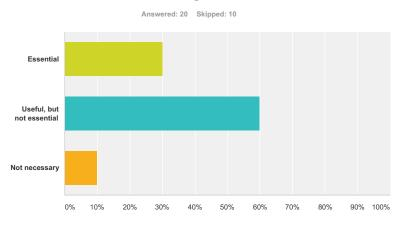
Answer Choices	Responses	
Essential	50.00%	10
Useful, but not essential	50.00%	10
Not necessary	0.00%	0
Total		20

# Q40 What are the weaknesses and limitations of graduates from this institution?



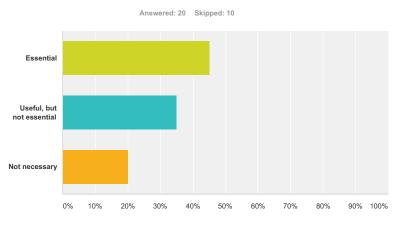
Answer Choices	Responses
Essential	<b>50.00%</b> 10
Useful, but not essential	<b>50.00%</b> 10
Not necessary	0.00% 0
Total	20

# Q41 What is your general view of the institution's graduates?



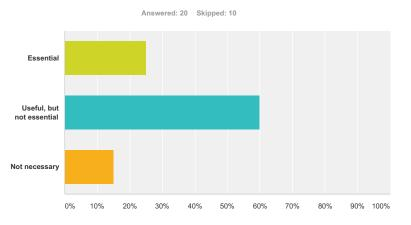
Answer Choices	Responses	
Essential	30.00%	6
Useful, but not essential	<b>60.00%</b> 1	12
Not necessary	10.00%	2
Total	2	20

# Q42 Please feel free to share any other comments not covered by this survey.



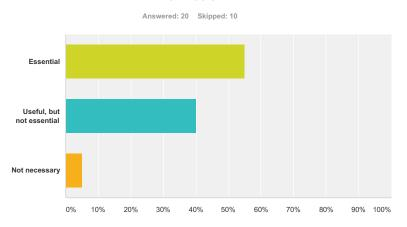
Answer Choices	Responses
Essential	<b>45.00%</b> 9
Useful, but not essential	<b>35.00%</b> 7
Not necessary	<b>20.00%</b> 4
Total	20

# Q43 Would you be inclined to hire another graduate from this institute?

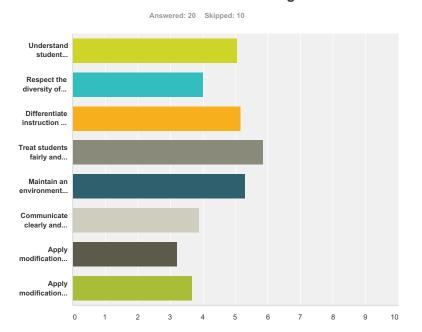


Answer Choices	Responses	
Essential	25.00%	5
Useful, but not essential	60.00%	12
Not necessary	15.00%	3
Total		20

#### Q44 Can the institution contact you for more feedback? If so, please leave contact information.

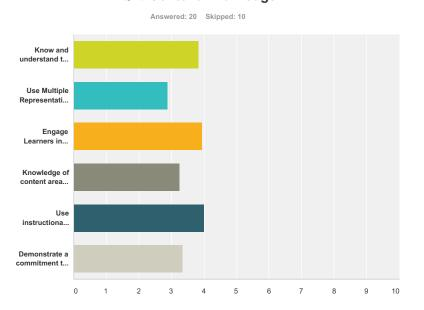


Answer Choices	Responses
Essential	<b>55.00%</b> 11
Useful, but not essential	<b>40.00%</b> 8
Not necessary	<b>5.00%</b> 1
Total	20



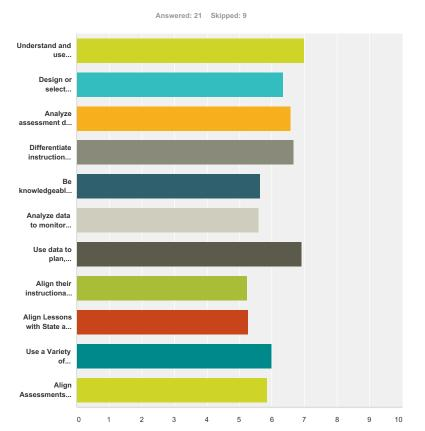
#### Q45 The Learner and Learning

	1	2	3	4	5	6	7	8	Total	Score
Inderstand student learning and development	<b>15.79%</b> 3	<b>21.05%</b>	<b>10.53%</b>	<b>5.26%</b>	<b>15.79%</b> 3	<b>21.05%</b>	<b>5.26%</b>	<b>5.26%</b>	19	5.05
Respect the diversity of the students they teach	<b>0.00%</b> 0	<b>5.26%</b> 1	<b>26.32%</b> 5	<b>15.79%</b> 3	<b>5.26%</b> 1	<b>26.32%</b> 5	<b>5.26%</b> 1	<b>15.79%</b> 3	19	4.00
Differentiate instruction to support the learning needs of all students.	<b>20.00%</b>	<b>5.00%</b> 1	<b>10.00%</b> 2	<b>30.00%</b> 6	<b>25.00%</b> 5	<b>0.00%</b> 0	<b>0.00%</b> 0	<b>10.00%</b>	20	5.15
Treat students fairly and establish an environment that is respectful, supportive, and caring	<b>31.58%</b> 6	<b>15.79%</b> 3	<b>15.79%</b> 3	<b>15.79%</b> 3	<b>5.26%</b> 1	<b>0.00%</b> 0	<b>10.53%</b> 2	<b>5.26%</b> 1	19	5.84
Maintain an environment that is conducive to learning for all students	<b>5.00%</b> 1	<b>25.00%</b> 5	<b>25.00%</b> 5	<b>10.00%</b> 2	<b>15.00%</b> 3	<b>15.00%</b> 3	<b>5.00%</b> 1	<b>0.00%</b> 0	20	5.3
Communicate clearly and effectively	<b>10.53%</b> 2	<b>5.26%</b> 1	<b>10.53%</b> 2	<b>5.26%</b> 1	<b>26.32%</b> 5	<b>10.53%</b> 2	<b>10.53%</b> 2	<b>21.05%</b>	19	3.8
Apply modifications and accommodations based on legal requirements for supporting English language learners	<b>10.53%</b> 2	<b>5.26%</b> 1	<b>5.26%</b> 1	<b>10.53%</b> 2	<b>0.00%</b> 0	<b>5.26%</b> 1	<b>36.84%</b> 7	<b>26.32%</b> 5	19	3.2
Apply modifications and accommodations based on Individualized Education Programs (IEPs)	<b>5.26%</b> 1	<b>21.05%</b>	<b>0.00%</b> 0	<b>5.26%</b> 1	<b>5.26%</b> 1	<b>21.05%</b>	<b>26.32%</b> 5	<b>15.79%</b> 3	19	3.6



	1	2	3	4	5	6	Total	Score
Know and understand the content area for which they have instructional	25.00%	15.00%	20.00%	15.00%	10.00%	15.00%		
responsibility	5	3	4	3	2	3	20	3.85
Use Multiple Representations to Present Content	16.67%	11.11%	11.11%	5.56%	16.67%	38.89%		
	3	2	2	1	3	7	18	2.89
Engage Learners in Inquiry and Use of Evidence	21.05%	21.05%	21.05%	10.53%	21.05%	5.26%		
	4	4	4	2	4	1	19	3.95
Knowledge of content area(s) to design high-quality learning experiences	10.00%	25.00%	5.00%	20.00%	20.00%	20.00%		
	2	5	1	4	4	4	20	3.25
Use instructional strategies to help students connect their prior knowledge	26.32%	21.05%	10.53%	21.05%	10.53%	10.53%		
and experiences to new concepts	5	4	2	4	2	2	19	4.00
Demonstrate a commitment to work with every student to ensure mastery	5.00%	10.00%	35.00%	25.00%	15.00%	10.00%		
of the content and skills taught	1	2	7	5	3	2	20	3.35

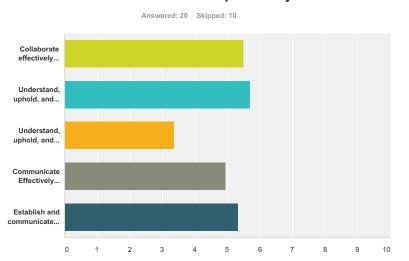
#### Q46 Content Knowledge



#### **Q47 Instructional Practice**

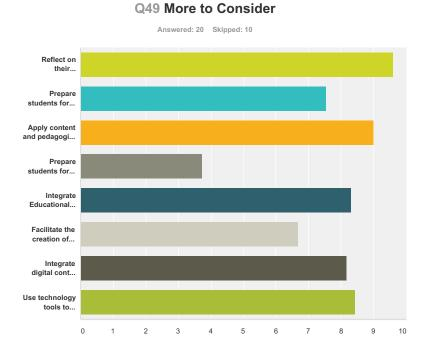
	1	2	3	4	5	6	7	8	9	10	11	Total	Score
Understand and use content- specific instructional strategies to effectively teach the central concepts and skills of the discipline.	<b>31.58%</b> 6	<b>5.26%</b> 1	<b>5.26%</b> 1	<b>5.26%</b> 1	<b>5.26%</b> 1	<b>5.26%</b> 1	<b>15.79%</b> 3	<b>10.53%</b> 2	0.00% 0	<b>5.26%</b> 1	<b>10.53%</b> 2	19	7.00
Design or select assessments to help students make progress toward learning goals	<b>10.00%</b> 2	<b>15.00%</b> 3	<b>0.00%</b> 0	<b>0.00%</b> 0	<b>25.00%</b> 5	<b>15.00%</b> 3	<b>10.00%</b> 2	<b>5.00%</b> 1	<b>10.00%</b> 2	<b>0.00%</b> 0	<b>10.00%</b> 2	20	6.35
Analyze assessment data to understand patterns and gaps in learning for each student and for groups of students.	<b>0.00%</b> 0	<b>10.53%</b> 2	<b>26.32%</b> 5	<b>15.79%</b> 3	<b>0.00%</b> 0	<b>21.05%</b> 4	<b>0.00%</b> 0	<b>0.00%</b> 0	<b>10.53%</b> 2	<b>15.79%</b> 3	<b>0.00%</b> 0	19	6.58
Differentiate instruction based on student assessment data	<b>5.00%</b> 1	<b>5.00%</b> 1	<b>15.00%</b> 3	<b>30.00%</b> 6	<b>10.00%</b> 2	<b>0.00%</b> 0	<b>15.00%</b> 3	<b>5.00%</b> 1	<b>0.00%</b> 0	<b>5.00%</b> 1	<b>10.00%</b> 2	20	6.65

Be	15.79%	5.26%	0.00%	10.53%	10.53%	10.53%	5.26%	5.26%	10.53%	10.53%	15.79%		
knowledgeable about assessment types, their purposes, and the data they generate.	3	1	0	2	2	2	1	1	2	2	3	19	5.
Analyze data to monitor student progress and learning	<b>0.00%</b> 0	<b>15.00%</b> 3	<b>5.00%</b> 1	<b>5.00%</b> 1	<b>5.00%</b> 1	<b>25.00%</b> 5	<b>5.00%</b> 1	<b>15.00%</b> 3	<b>10.00%</b> 2	<b>10.00%</b> 2	<b>5.00%</b> 1	20	5.
Use data to plan, differentiate, and modify instruction	<b>20.00%</b> 4	<b>0.00%</b> 0	<b>10.00%</b> 2	<b>15.00%</b> 3	<b>5.00%</b> 1	<b>10.00%</b> 2	<b>15.00%</b> 3	<b>15.00%</b> 3	<b>10.00%</b> 2	<b>0.00%</b> 0	<b>0.00%</b> 0	20	6.
Align their instructional goals and activities with school and district priorities	<b>10.00%</b> 2	<b>10.00%</b> 2	<b>5.00%</b> 1	<b>5.00%</b> 1	<b>0.00%</b> 0	<b>5.00%</b> 1	<b>10.00%</b> 2	<b>25.00%</b> 5	<b>5.00%</b> 1	<b>10.00%</b> 2	<b>15.00%</b> 3	20	5
Align Lessons with State and National Content Standards	<b>10.53%</b> 2	<b>10.53%</b> 2	<b>0.00%</b> 0	<b>5.26%</b> 1	<b>15.79%</b> 3	<b>0.00%</b> 0	<b>5.26%</b> 1	<b>5.26%</b> 1	<b>21.05%</b> 4	<b>15.79%</b> 3	<b>10.53%</b> 2	19	5
Use a Variety of Instructional Strategies	<b>0.00%</b> 0	<b>10.00%</b> 2	<b>25.00%</b> 5	<b>5.00%</b> 1	<b>10.00%</b> 2	<b>0.00%</b> 0	<b>15.00%</b> 3	<b>5.00%</b> 1	<b>15.00%</b> 3	<b>10.00%</b> 2	<b>5.00%</b> 1	20	6
Align Assessments with Learning Objectives	<b>5.26%</b> 1	<b>15.79%</b> 3	<b>5.26%</b> 1	<b>5.26%</b> 1	<b>15.79%</b> 3	<b>10.53%</b> 2	<b>5.26%</b> 1	<b>5.26%</b> 1	<b>5.26%</b> 1	<b>15.79%</b> 3	<b>10.53%</b> 2	19	5

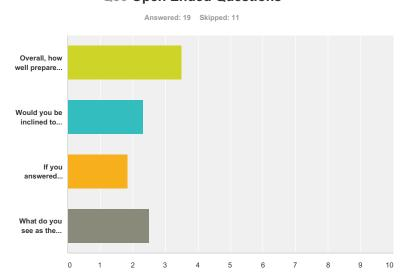


	1	2	3	4	5	1	2	3	4	5	Total	Score
Collaborate effectively with other teachers, administrators, and district staff	<b>10.00%</b> 2	<b>10.00%</b> 2	<b>25.00%</b> 5	<b>0.00%</b> 0	<b>0.00%</b> 0	<b>10.00%</b> 2	<b>5.00%</b> 1	<b>20.00%</b> 4	<b>10.00%</b> 2	<b>10.00%</b> 2	20	5.50
Understand, uphold, and follow professional ethics, policies, and legal codes of professional conduct	<b>15.00%</b> 3	<b>20.00%</b> 4	<b>0.00%</b> 0	<b>10.00%</b> 2	<b>0.00%</b> 0	<b>15.00%</b> 3	<b>15.00%</b> 3	<b>5.00%</b> 1	<b>0.00%</b> 0	<b>20.00%</b> 4	20	5.70
Understand, uphold, and follow professional ethics, policies, and legal codes of professional conduct	<b>0.00%</b> 0	<b>0.00%</b> 0	<b>0.00%</b> 0	<b>0.00%</b> 0	<b>0.00%</b> 0	<b>27.27%</b> 3	<b>18.18%</b> 2	<b>18.18%</b> 2	<b>36.36%</b> 4	<b>0.00%</b> 0	11	3.36
Communicate Effectively	10.53%	5.26%	10.53%	15.79%	0.00%	5.26%	10.53%	10.53%	15.79%	15.79%		
with All Stakeholders	2	1	2	3	0	1	2	2	3	3	19	4.95
Establish and communicate explicit expectations with colleagues and families to promote individual student growth	<b>10.53%</b> 2	<b>10.53%</b> 2	<b>5.26%</b> 1	<b>15.79%</b> 3	<b>0.00%</b> 0	<b>10.53%</b> 2	<b>15.79%</b> 3	<b>10.53%</b> 2	<b>10.53%</b> 2	<b>10.53%</b> 2	19	5.32

#### **Q48 Professional Responsibility**



	1	2	3	4	5	6	7	8	1	2	3	4	5	6	7	8	Total	Score
Reflect on their professional practice	<b>30.00%</b> 6	<b>5.00%</b> 1	<b>0.00%</b> 0	<b>0.00%</b> 0	<b>5.00%</b> 1	<b>0.00%</b> 0	<b>5.00%</b> 1	<b>0.00%</b> 0	<b>15.00%</b> 3	<b>10.00%</b> 2	<b>10.00%</b> 2	<b>0.00%</b> 0	<b>5.00%</b> 1	<b>0.00%</b> 0	<b>10.00%</b> 2	<b>5.00%</b> 1	20	9.60
Prepare students for college and careers	<b>0.00%</b> 0	<b>5.26%</b> 1	<b>5.26%</b> 1	<b>0.00%</b> 0	<b>5.26%</b> 1	<b>5.26%</b> 1	<b>21.05%</b> 4	<b>0.00%</b> 0	<b>5.26%</b> 1	<b>10.53%</b> 2	<b>15.79%</b> 3	<b>5.26%</b> 1	<b>0.00%</b> 0	<b>0.00%</b> 0	<b>10.53%</b> 2	<b>10.53%</b> 2	19	7.53
Apply content and pedagogical knowledge	<b>5.26%</b> 1	<b>15.79%</b> 3	<b>5.26%</b> 1	<b>0.00%</b> 0	<b>0.00%</b> 0	<b>10.53%</b> 2	<b>5.26%</b> 1	<b>0.00%</b> 0	<b>15.79%</b> 3	<b>15.79%</b> 3	<b>5.26%</b> 1	<b>10.53%</b> 2	<b>0.00%</b> 0	<b>0.00%</b> 0	<b>5.26%</b> 1	<b>5.26%</b> 1	19	9.00
Prepare students for college and careers	<b>0.00%</b> 0	<b>0.00%</b> 0	<b>9.09%</b> 1	<b>0.00%</b> 0	<b>9.09%</b> 1	<b>27.27%</b> 3	<b>9.09%</b> 1	<b>9.09%</b> 1	<b>9.09%</b> 1	<b>27.27%</b> 3	11	3.73						
Integrate Educational Technology	<b>5.00%</b> 1	<b>5.00%</b> 1	<b>5.00%</b> 1	<b>10.00%</b> 2	<b>10.00%</b> 2	<b>5.00%</b> 1	<b>5.00%</b> 1	<b>0.00%</b> 0	<b>5.00%</b> 1	<b>0.00%</b> 0	<b>10.00%</b> 2	<b>5.00%</b> 1	<b>25.00%</b> 5	<b>5.00%</b> 1	<b>5.00%</b> 1	<b>0.00%</b> 0	20	8.30
Facilitate the creation of digital content by students	<b>0.00%</b> 0	<b>5.26%</b> 1	<b>0.00%</b> 0	<b>5.26%</b> 1	<b>10.53%</b> 2	<b>15.79%</b> 3	<b>5.26%</b> 1	<b>0.00%</b> 0	<b>0.00%</b> 0	<b>5.26%</b> 1	<b>0.00%</b> 0	<b>0.00%</b> 0	<b>5.26%</b> 1	<b>31.58%</b> 6	<b>0.00%</b> 0	<b>15.79%</b> 3	19	6.68
Integrate digital content into her or his teaching which is pedagogically effective	<b>0.00%</b> 0	<b>5.26%</b> 1	<b>15.79%</b> 3	<b>10.53%</b> 2	<b>5.26%</b> 1	<b>5.26%</b> 1	<b>0.00%</b> 0	<b>0.00%</b> 0	<b>0.00%</b> 0	<b>15.79%</b> 3	<b>0.00%</b> 0	<b>15.79%</b> 3	<b>5.26%</b> 1	<b>5.26%</b> 1	<b>15.79%</b> 3	<b>0.00%</b> 0	19	8.16
Use technology tools to organize the classroom, to assess student learning and his or her teaching, and to communicate	<b>5.56%</b> 1	<b>5.56%</b> 1	<b>11.11%</b> 2	<b>16.67%</b> 3	<b>5.56%</b> 1	<b>0.00%</b> 0	<b>0.00%</b> 0	<b>0.00%</b> 0	<b>5.56%</b> 1	<b>0.00%</b> 0	<b>11.11%</b> 2	<b>5.56%</b> 1	<b>11.11%</b> 2	<b>11.11%</b> 2	<b>5.56%</b> 1	<b>5.56%</b> 1	18	8.44



	1	2	3	4	Total	Score
Overall, how well prepared were this university's Teacher Education graduates to teach?	66.67%	22.22%	5.56%	5.56%		
	12	4	1	1	18	3.50
Would you be inclined to hire another Michigan Tech graduate?	10.53%	31.58%	36.84%	21.05%		
	2	6	7	4	19	2.32
If you answered probably not or definitely not, would you share your reasons why?	0.00%	22.22%	38.89%	38.89%		
	0	4	7	7	18	1.83
What do you see as the strengths of teachers who are XXX graduates? What do you see as the	27.78%	22.22%	22.22%	27.78%		
weaknesses or limitations of teachers who are Michigan Tech graduates?	5	4	4	5	18	2.50

# Q50 Open Ended Questions